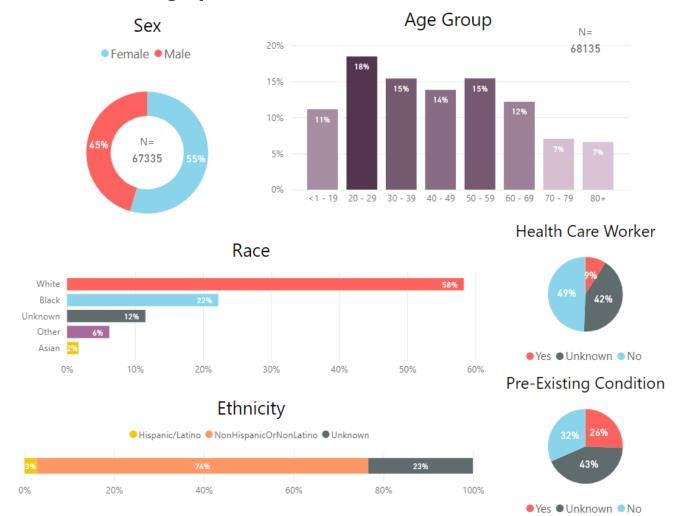
## Cuyahoga County COVID-19 Report — MMWR Week 8

### **Cuyahoga County Board of Health Jurisdiction Data**

Case Overview			Weekly Trends	
Total Cases***	68166	100.0%	New Cases Reported**	
Total Hospitalizations	3937	5.8%	▲ More than	
Total ICU Admissions	766	1.1%	previous week	
Total Deaths****	1412	2.1%	New Deaths Reported**	
Total Presumed Recovered*	64734	95.0%	Less than previous week	

<sup>\*</sup>Measure changed to ODH definition 8/2020

#### **Case Demographics**

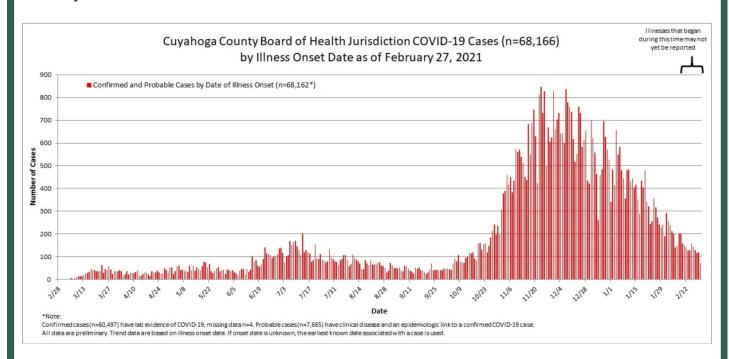


<sup>\*\*</sup>Reporting period changed to MMWR weeks 11/2020

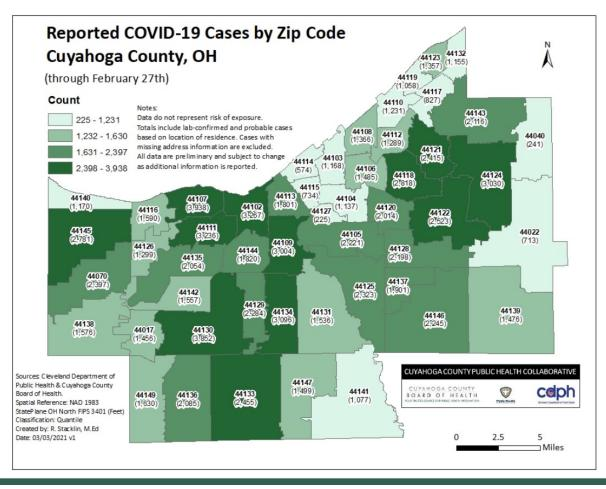
<sup>\*\*\*</sup>Numbers include lab-confirmed & probable cases

<sup>\*\*\*\*\*</sup>Numbers represent CCBH jurisdiction based on ODH Vital Statistics

#### **Epi Curve**



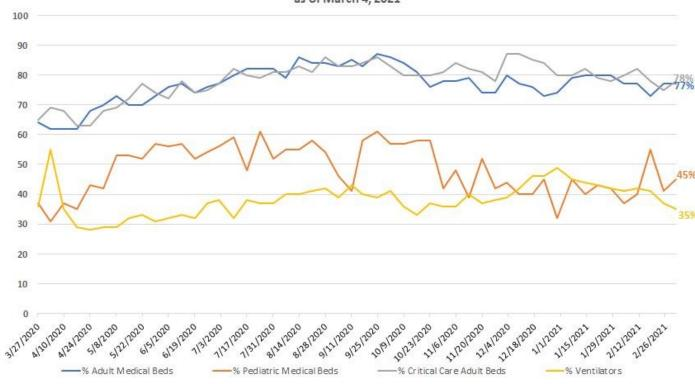
# Map of COVID-19 cases in Cuyahoga County (including City of Cleveland) by ZIP Code



### **Cuyahoga County Data**

### **Hospital Utilization**





### **Hospital Testing**

# PCR Testing for SARS-CoV-2 via Cuyahoga County hospital facilities

MMWR Week	Total Tests	% Positive
1/31-2/6	23,944	9.3%
2/7-2/13	22,517	7.1%
2/14-2/20	20,914	6.1%
2/21-2/27	21,160	5.0%

### **Nursing Home Testing**

# **COVID-19 RT-PCR Testing in Cuyahoga County nursing homes** via Centers for Medicare & Medicaid Services

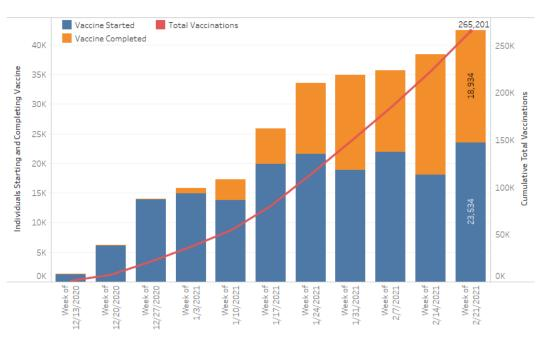
Reporting Period	Total Tests	% Positive
2/11-2/24	10,186	8.7%

#### **Vaccination**

#### **Cuyahoga County COVID-19 Vaccination Status**

Vaccine Started: 174,281 13.84% of population Vaccine Completed: 90,920 7.22% of population

A person is counted in the "Vaccine Started" category on the day they receive their first valid dose of COVID-19 vaccine. A person is counted in the "Vaccine Completed" category on the day that they get their final recommended dose of COVID-19 vaccine.

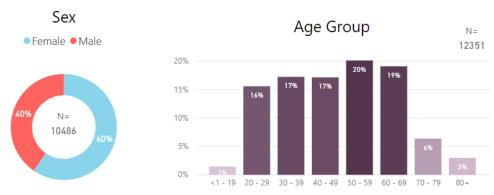


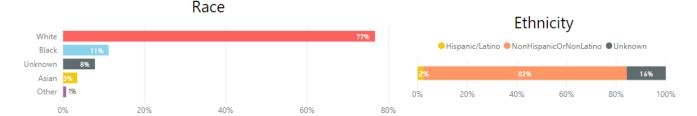
Source: https://coronavirus.ohio.gov/wps/portal/gov/covid-19/dashboards/covid-19-vaccine/covid-19-vaccination-dashboard

#### **Cuyahoga County Board of Health COVID-19 Vaccination Totals and Demographics**

Vaccine Started: 12,351 Vaccine Completed: 8,065

Data reflect individuals receiving at least one dose of COVID-19 vaccine from the Cuyahoga County Board of Health.
CCBH vaccine administration includes phase 1A and 1B groups.





Report Date: March 5, 2021. Notes: Data are through February 27, 2021 unless otherwise noted. Analyses were conducted by R. Stacklin, S. Szabo, T. Khaled, S. Zelenskiy, A. Dannemiller, & S. Smith. All data are preliminary and subject to change as additional information is reported.

BOARD OF HEALTH
YOUR TRUSTED SOURCE FOR PUBLIC HEALTH INFORMATION

5550 Venture Drive Parma, Ohio 44130 216-201-2000 www.ccbh.net