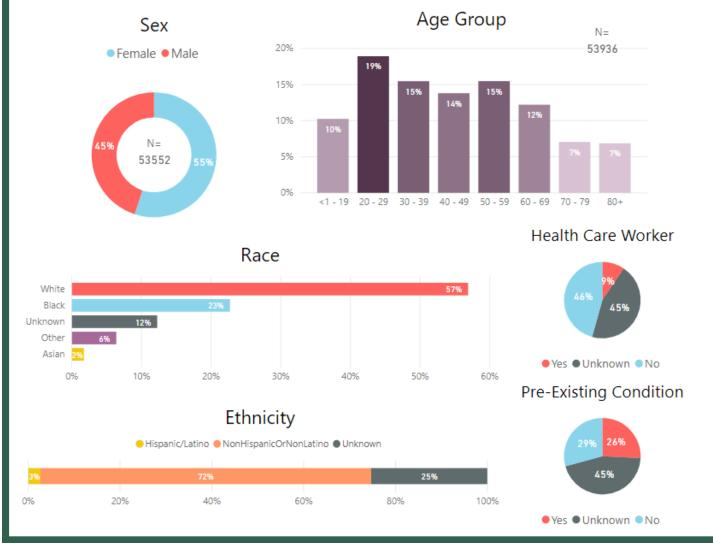
### Cuyahoga County COVID-19 Report — MMWR Week 1

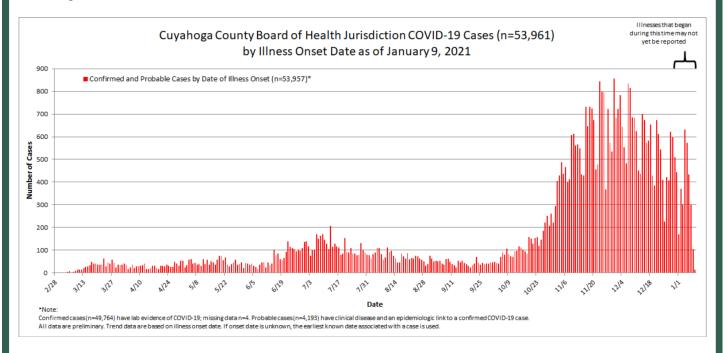
#### **Cuyahoga County Board of Health Jurisdiction Data**

Case Overview			Weekly Trends	
Total Cases***	53961	100.0%	New Cases Reported**	
Total Hospitalizations	3291	6.1%	▲ More than	
<b>Total ICU Admissions</b>	668	1.2%	previous week	
Total Deaths****	1338	1.7%	New Deaths Reported**	
Total Presumed	46671	86.5%	▲ More than	
Recovered*			previous week	
*Measure changed to ODH definition 8/2020  ***Numbers include lab-confirmed & probable cases  ****Numbers represent Cuyahoga County overall			**Reporting period changed to MMWR weeks 11/2020	

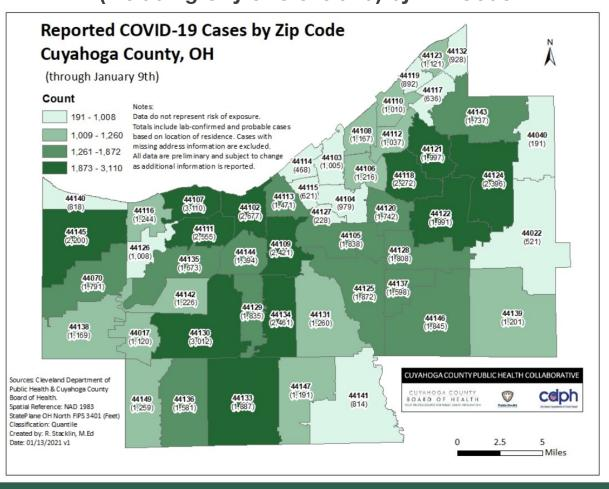
#### **Case Demographics**



#### **Epi Curve**



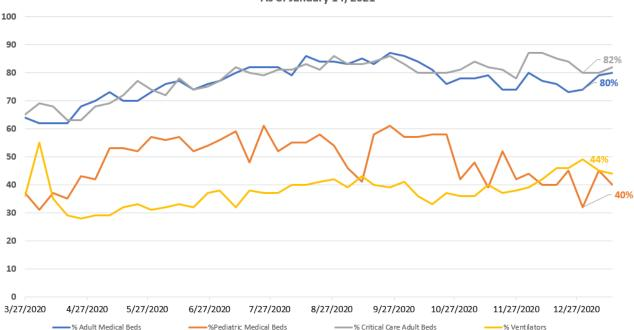
# Map of COVID-19 cases in Cuyahoga County (including City of Cleveland) by ZIP Code



#### **Cuyahoga County Data**

#### **Hospital Utilization**

Cuyahoga County Hospital Utilization As of January 14, 2021



#### **Hospital Testing**

#### PCR Testing for SARS-CoV-2

via Cuyahoga County hospital facilities

MMWR Week	Total Tests	% Positive
12/13-12/19	37,242	21.4%
12/20-12/26	25,011	21.8%
12/27-1/2	25,700	24.2%
1/3-1/9	31,714	20.8%

#### **Nursing Home Testing**

## **COVID-19 RT-PCR Testing in Cuyahoga County nursing homes** via Centers for Medicare & Medicaid Services

Reporting Period	Total Tests	% Positive
12/24-1/6	17,571	19.9%

Report Date: January 14, 2021

Notes: Data are through January 9, 2021 unless otherwise noted. Analyses were conducted by R. Stacklin, S. Szabo, T. Khaled, S. Zelenskiy, S. Smith, & J. Rush. All data are preliminary and subject to change as additional information is reported.



YOUR TRUSTED SOURCE FOR PUBLIC HEALTH INFORMATION

5550 Venture Drive Parma, Ohio 44130 216-201-2000 www.ccbh.net