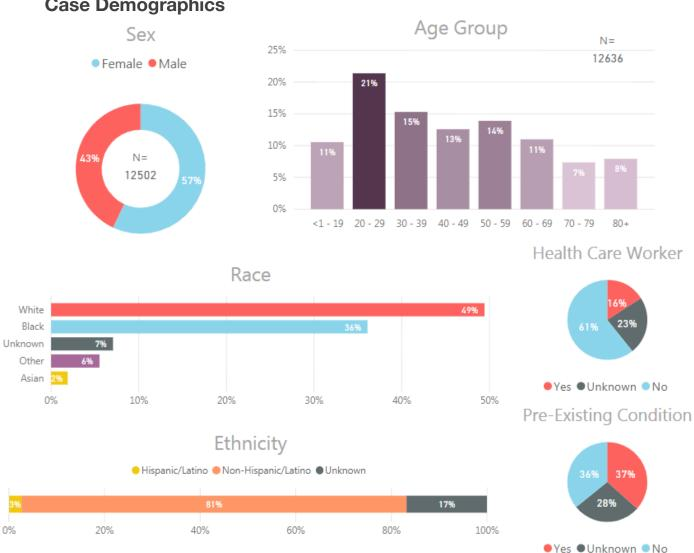
Cuyahoga County COVID-19 Report — October 9, 2020

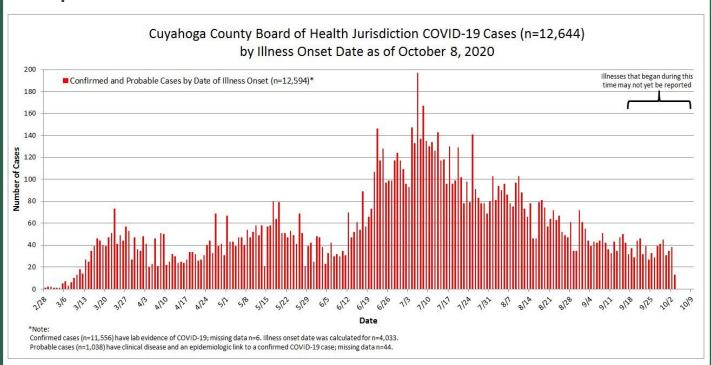
Cuyahoga County Board of Health Jurisdiction Data

Case Overview			Weekly Trends	
Total Cases	12644	100.0%	New Cases Reported	
Lab-confirmed	11562	91.4%	Fewer than	
Probable	1082	8.6%	previous week	
Total Hospitalizations	1240	9.8%	New Deaths Reported	
Total ICU Admissions	296	2.3%	▲ More than	
Total Deaths	573	4.5%	previous week	
Lab-confirmed	544	4.3%	*Measure changed to ODH	
Probable	29	0.2%	definition 8/2020 and is not comparable to earlier reports	
Total Presumed Recovered*	11465	90.7%		

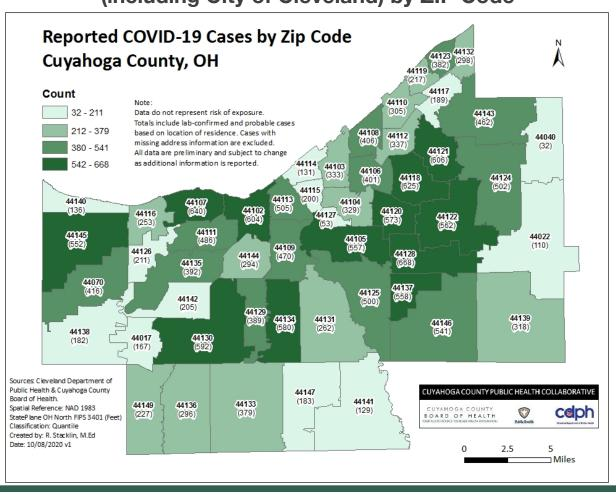
Case Demographics







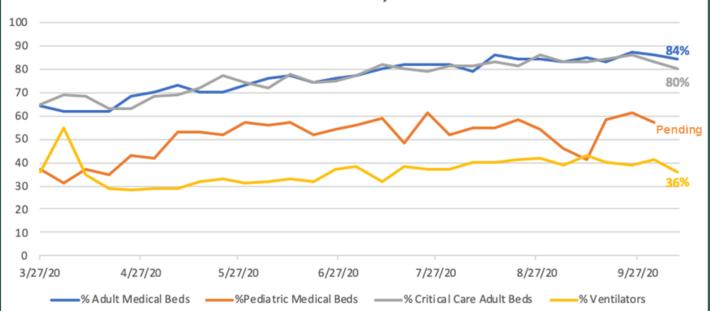
Map of COVID-19 cases in Cuyahoga County (including City of Cleveland) by ZIP Code



Cuyahoga County Data

Hospital Utilization

Cuyahoga County Hospital Utilization as of October 9, 2020



Hospital Testing

PCR Testing for SARS-CoV-2

via Cuyahoga County hospital facilities

Reporting Week	Total Tests	% Positive
9/9-9/15	18,550	3.4%
9/16-9/22	19,715	2.4%
9/23-9/29	20,287	2.5%
9/30-10/6	21,131	3.1%

Nursing Home Testing

COVID-19 RT-PCR Testing in Cuyahoga County nursing homes via Centers for Medicare & Medicaid Services

Reporting Period	Total Tests	% Positive
9/17-9/30	39,899	2.4%

Report Notes:

Analyses were conducted week of 10/4/2020 by R. Stacklin, S. Szabo, T. Khaled, S. Smith, & H. Gullett. All data are preliminary and subject to change as additional information is reported.

CUYAHOGA COUNTY BOARD OF HEALTH

YOUR TRUSTED SOURCE FOR PUBLIC HEALTH INFORMATION

5550 Venture Drive Parma, Ohio 44130 216-201-2000 www.ccbh.net