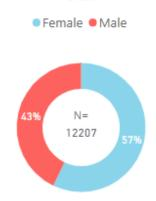
Cuyahoga County COVID-19 Report — October 2, 2020

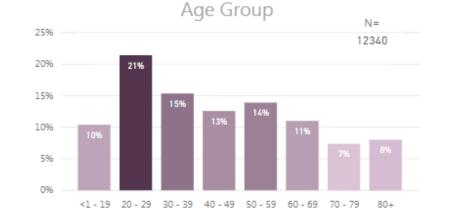
Cuyahoga County Board of Health Jurisdiction Data

Case Overview			Weekly Trends	
Total Cases	12349	100.0%	New Cases Reported	
Lab-confirmed	11292	91.4%	More than	
Probable	1057	8.6%	previous week	
Total Hospitalizations	1221	9.9%	New Deaths Reported	
Total ICU Admissions	295	2.4%	Fewer than	
Total Deaths	561	4.5%	previous week	
Lab-confirmed	532	4.3%	*Measure changed to ODH	
Probable	29	0.2%	definition 8/2020 and is not	
Total Presumed Recovered*	11204	90.7%	comparable to earlier reports	

Case Demographics

Sex

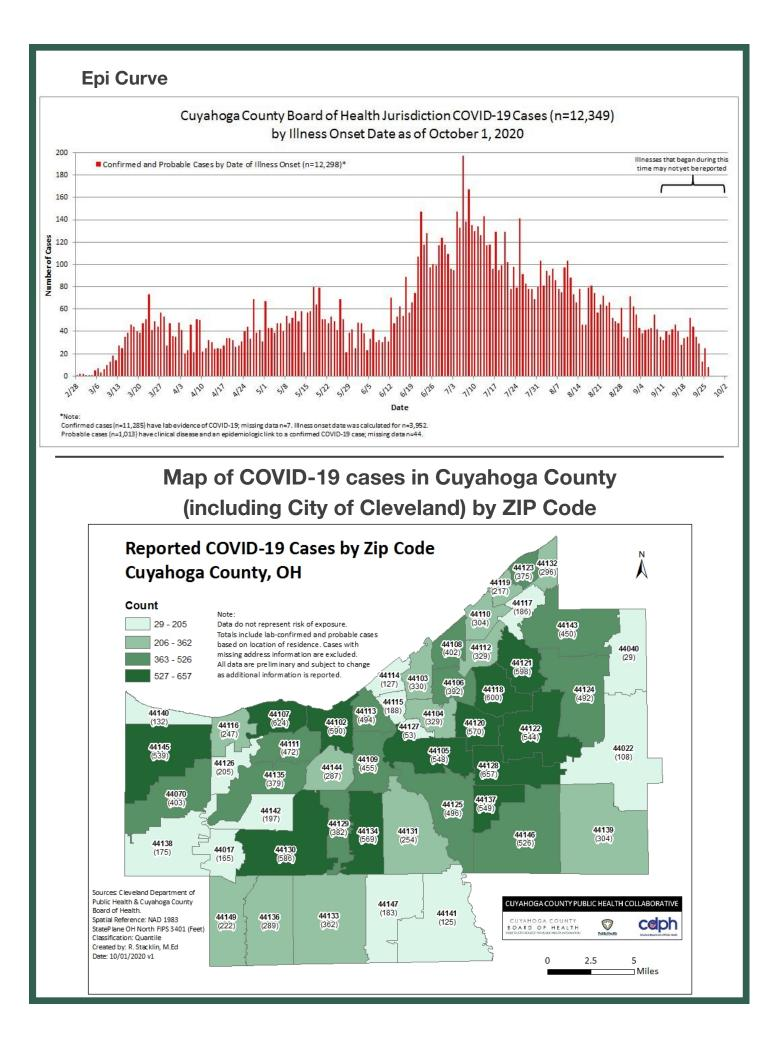




Health Care Worker

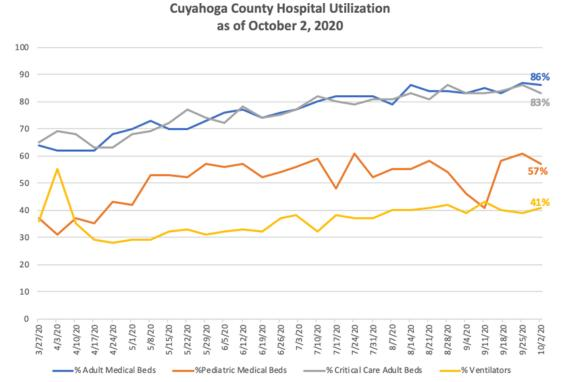
Race





Cuyahoga County Data

Hospital Utilization



Hospital Testing

PCR Testing for SARS-CoV-2

via Cuyahoga County hospital facilities

Reporting Week	Total Tests	% Positive
8/26-9/1	17,686	4.0%
9/2-9/8	15,850	3.7%
9/9-9/15	18,550	3.4%
9/16-9/22	19,715	2.4%
9/23-9/29	20,287	2.5%

Nursing Home Testing

COVID-19 RT-PCR Testing in Cuyahoga County nursing homes via Centers for Medicare & Medicaid Services

Reporting Period	Total Tests	% Positive	
9/10-9/23	55,280	2.4%	

Report Notes:

Analyses were conducted week of 9/27/2020 by R. Stacklin, S. Szabo, T. Khaled, S. Smith, & H. Gullett. All data are preliminary and subject to change as additional information is reported.

CUYAHOGA COUNTY

BOARD OF HEALTH YOUR TRUSTED SOURCE FOR PUBLIC HEALTH INFORMATION

> 5550 Venture Drive Parma, Ohio 44130 216-201-2000 www.ccbh.net