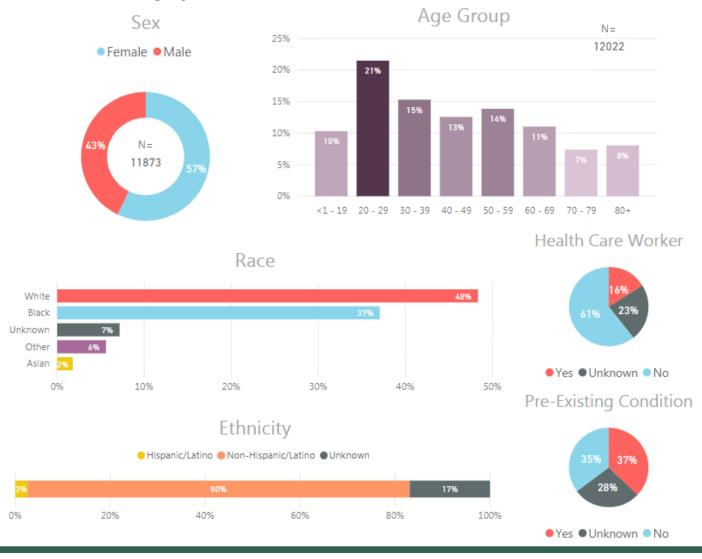
Cuyahoga County COVID-19 Report — September 25, 2020

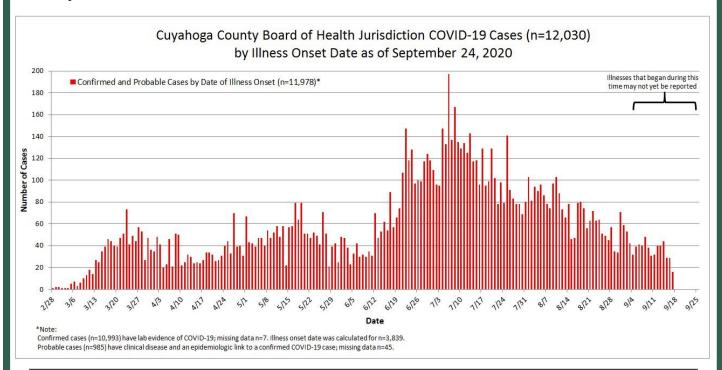
Cuyahoga County Board of Health Jurisdiction Data

Case Overview			Weekly Trends	
Total Cases	12030	100.0%	New Cases Reported	
Lab-confirmed	11000	91.4%	▲ More than	
Probable	1030	8.6%	previous week	
Total Hospitalizations	1211	10.1%	New Deaths Reported	
Total ICU Admissions	293	2.4%	Fewer than	
Total Deaths	552	4.5%	previous week	
Lab-confirmed	523	4.3%	*Measure changed to ODH definition 8/2020 and is not comparable to earlier reports	
Probable	29	0.2%		
Total Presumed Recovered*	10872	90.4%		

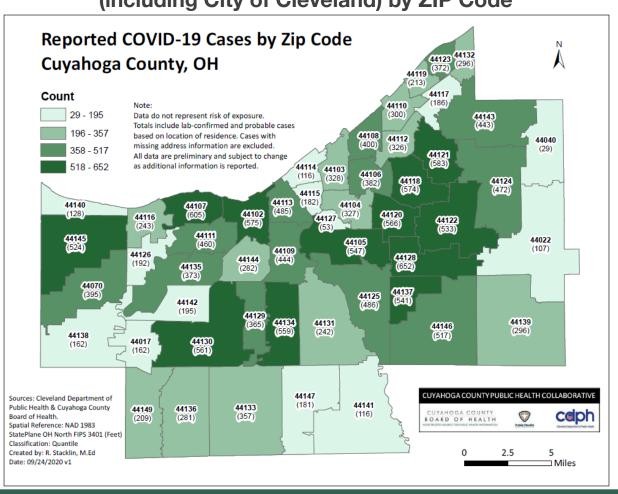
Case Demographics



Epi Curve



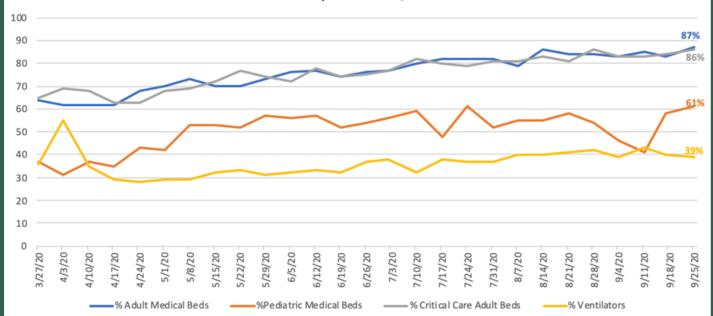
Map of COVID-19 cases in Cuyahoga County (including City of Cleveland) by ZIP Code



Cuyahoga County Data

Hospital Utilization

Cuyahoga County Hospital Utilization as of September 25, 2020



Hospital Testing

PCR Testing for SARS-CoV-2

via Cuyahoga County hospital facilities

Reporting Week	Total Tests	% Positive	
8/26-9/1	17,686	4.0%	
9/2-9/8	15,850	3.7%	
9/9-9/15	18,550	3.4%	
9/16-9/22	19,715	2.4%	

Nursing Home Testing

COVID-19 RT-PCR Testing in Cuyahoga County nursing homes via Centers for Medicare & Medicaid Services

Reporting Period	Total Tests	% Positive
9/3-9/16	54,553	2.9%

Report Notes:

Analyses were conducted week of 9/20/2020 by R. Stacklin, S. Szabo, T. Khaled, S. Smith, & H. Gullett. All data are preliminary and subject to change as additional information is reported.



YOUR TRUSTED SOURCE FOR PUBLIC HEALTH INFORMATION

5550 Venture Drive Parma, Ohio 44130 216-201-2000 www.ccbh.net