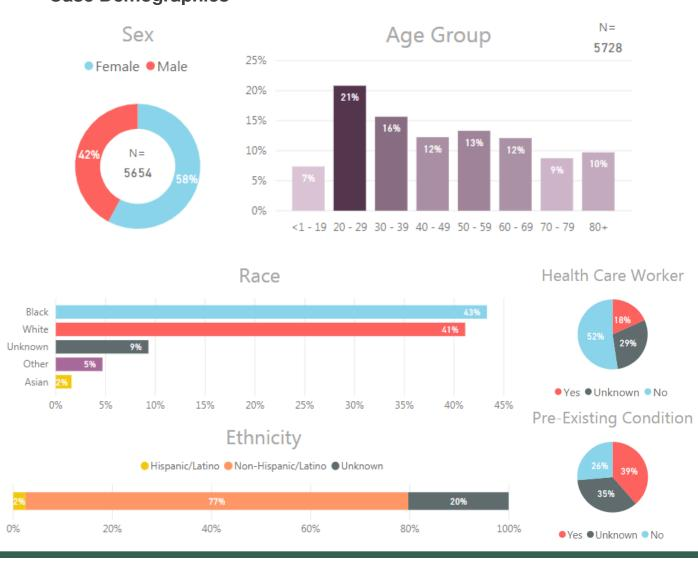
# Cuyahoga County COVID-19 Report — July 10, 2020

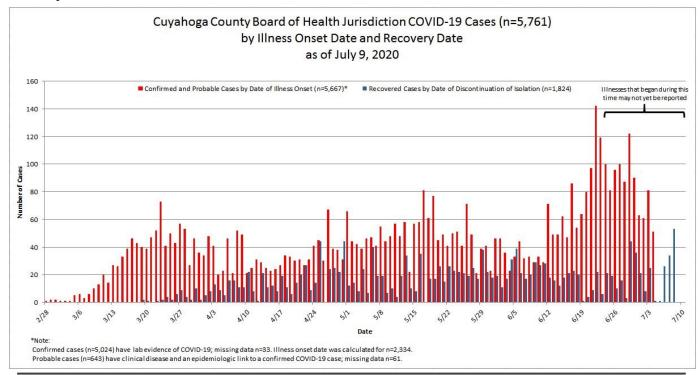
# **Cuyahoga County Board of Health Jurisdiction Data**

Case Overview			Weekly Trends	
Total Cases	5761	100.0%	New Cases Reported	
Lab-confirmed	5057	87.8%	▲ More than	
Probable	704	12.2%	previous week	
Total Hospitalizations	702	12.2%	New Deaths Reported	
Total ICU Admissions	197	3.4%	Fewer than	
Total Deaths	322	5.6%	previous week	
Lab-confirmed	300	5.2%	New Recovered Reported	
Probable	22	0.4%	▲ More than	
Total Recovered	1824	31.7%	previous week	

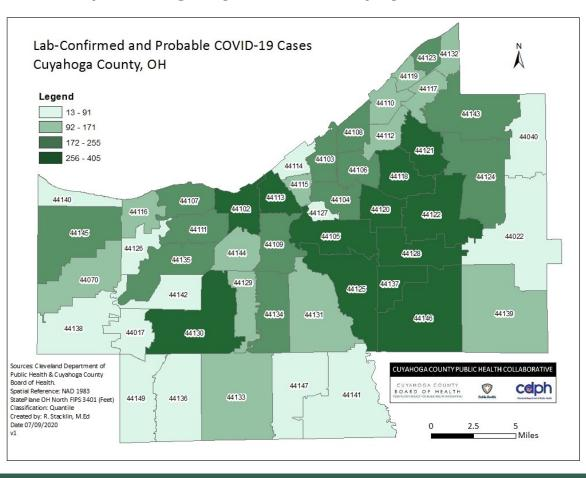
# **Case Demographics**



### **Epi Curve**



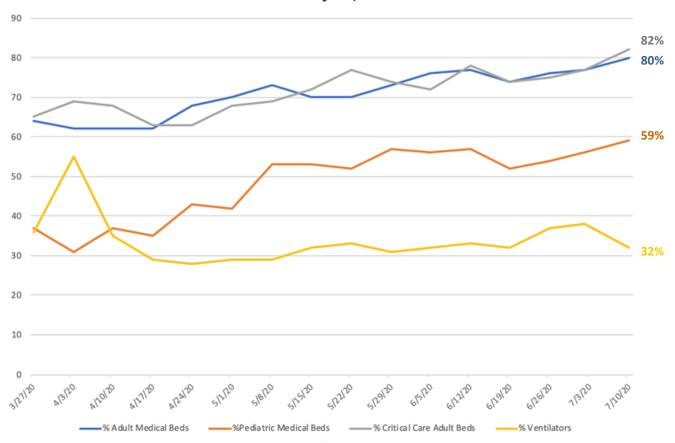
# Map of COVID-19 cases in Cuyahoga County (including City of Cleveland) by ZIP Code



# **Cuyahoga County Hospital Data**

#### **Utilization**

# Cuyahoga County Hospital Utilization as of July 10, 2020



# **Testing**

# PCR Testing for SARS-CoV-2

via Cuyahoga County hospital facilities

Reporting Week	Total Tests	% Positive
6/17-6/23	20,322	3.7%
6/24-6/30	20,489	5.9%
7/1-7/7	17,606	8.8%

#### Report Notes:

Analyses were conducted week of 7/5/2020 by R. Stacklin, S. Szabo, T. Khaled, S. Smith, & H. Gullett. All data are preliminary and subject to change as additional information is reported.

CUYAHOGA COUNTY BOARD OF HEALTH

YOUR TRUSTED SOURCE FOR PUBLIC HEALTH INFORMATION

5550 Venture Drive Parma, Ohio 44130 216-201-2000 www.ccbh.net