#### CUYAHOGA COUNTY PUBLIC HEALTH COLLABORATIVE









### WEEKLY INFLUENZA SURVEILLANCE REPORT


## December 24 - December 30, 2017 (MMWR Week 52) Highlights

Flu activity increased to 'high' this week; activity increased for 4<sup>th</sup> straight week.

- 4.9% deaths reported were due to pneumonia-related causes. One flu related death this week; 2<sup>nd</sup> flu death this season.
- 79 confirmed cases of flu associated hospitalizations were reported this week & 107 cases for week 51.
- 4.3% of emergency room visits were due to flu like illness.

Flu activity rating explanation and weekly flu reports can be found here: http://www.ccbh.net/flu-weekly-reports/

#### **Local Flu Activity Dashboard** (All data are preliminary and may change as updated data are received.)







#### Table 1. Cuyahoga County Influenza Data Dashboard

Influenza (Flu) Indicator	Current Activity Level	Activity Compared to Last Week	#Weeks <sup>1234</sup>	2017-2018 Season Total/Trend
Percent of pneumonia deaths & number of flu related deaths - [Fig 1]	Pneumonia: 4.9% Flu: 1 death	27.2% +1	1▲ 1▲	Pneumonia higher than 5-year median. 2 flu deaths this season.
Influenza like illness (ILI) doctor visits [Fig 2]	Cuyahoga: 13.5% athenahealth: 0.35%	483.8% 13.2%	1 A 1 A	Athenahealth ILI visits trending slightly below 5-year median.
Flu associated hospitalizations [Fig 3]	79	(28)	1▼	Hospital admits for flu (n=317)
School absenteeism due to ILLNESS ONLY – [Fig 4A]  School absenteeism due to ALL CAUSES – [Fig 4B]	Northeast: N/A Northwest: N/A Southeast: N/A Southwest: N/A Northeast: N/A Northwest: N/A Southeast: N/A Southwest: N/A	N/A N/A N/A N/A N/A N/A N/A	N/A N/A N/A N/A N/A N/A N/A	All areas near their 5-year medians.
Emergency room visit due to ILI [Fig 5]	4.3%	(0.2%)	3 •	Higher than 5-yr median= 2.5%
Sales of over-the-counter medications used to treat ILI. [Fig 6]	437	9.0%	4 🛦	Trending above 5-year median.
Congestion & cough complaints [Fig 8]	23.3%	24.0%	3▲	Higher than 5-yr mdn = 11.2%
Vomiting & nausea complaints [Fig 9]	11.4%	(8.5%)	1▼	Higher than 5-yr mdn = 10.5%
Diarrhea complaints [Fig 10]	3.5%	3.4%	1 •	Higher than 5-yr median =2.8%

<sup>&</sup>lt;sup>1</sup>Due to small percentages, caution should be used while interpreting the 'Activity Compared to Last Week' box.

 $<sup>^{2}</sup>$ For figures 2, 4a-4b, ▲ = (Increase ≥ 20%), ▼= (Decrease ≥ -20%), ● = Stable (-19.9% to +19.9%)

 $<sup>^{3}</sup>$ For figures 1, 5-10, ▲ = (Increase ≥ 5%), ▼ = (Decrease ≥ -5%), ● = Stable (-4.9% to +4.9%)

<sup>&</sup>lt;sup>4</sup>For flu related deaths (Fig 1) & Fig 3, ▲ = (Increase # of deaths/cases), ▼ = (Decrease # of deaths/cases), ○ = Stable (Same # of deaths/cases)

#### CUYAHOGA COUNTY PUBLIC HEALTH COLLABORATIVE









# WEEKLY INFLUENZA SURVEILLANCE REPORT December 24 - December 30, 2017 (MMWR Week 52) Flu Summary

This report is intended to provide an overview of influenza related activity occurring in Cuyahoga County while providing some information on state activity that is one week behind the current week. It will be published on a weekly basis and can be found at the following website: <a href="http://www.ccbh.net/flu-weekly-reports/">http://www.ccbh.net/flu-weekly-reports/</a>

Note: Data are provisional and subject to change. Updates will be included in future reports.

#### Pneumonia and Influenza (P&I) Mortality

4.9% deaths reported were due to pneumonia this week. 77.8% of pneumonia related deaths were to adults 65 years of age or older. One flu related death was reported this week; two flu deaths this season (**Figure 1**).

#### Influenza-Like Illness (ILI) Reports

Athenahealth reported that 0.35% patients had ILI this week and 0.17% of patients for week 51 (**Figure 2**). Two sentinel providers reported that 13.5% of patients had flu like illness this week and 2.31% of patients in week 51, and 0.67% of patients in week 50. ILI is defined as a fever ( $\geq 100^{\circ}$  F), and cough and/or sore throat.

#### Influenza-Associated Hospitalizations and Influenza-Associated Pediatric Mortality

In Cuyahoga County, 79 confirmed cases of influenza-associated hospitalization were reported this week and 107 cases for week 51 (**Figure 3**). There were 554 statewide confirmed influenza associated hospitalizations were reported in week 51. No pediatric flu deaths reported so far flu season in Ohio.

#### **School Absenteeism**

No school during week 52.

#### **Emergency Department (ED) visits and Over-the-Counter (OTC) Medication Sales**

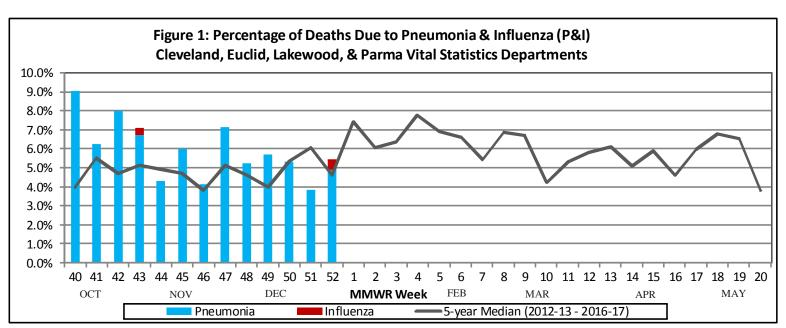
4.3% of all ED visits were for fever + ILI symptoms. Approximately 135 <u>more</u> patients visited EDs for fever and ILI symptoms this week compared to the previous 5-year weekly median (**Figure 5**). **Figure 6** shows 60 <u>more</u> OTC products per drugstore were purchased this week than the previous 5-year weekly median.

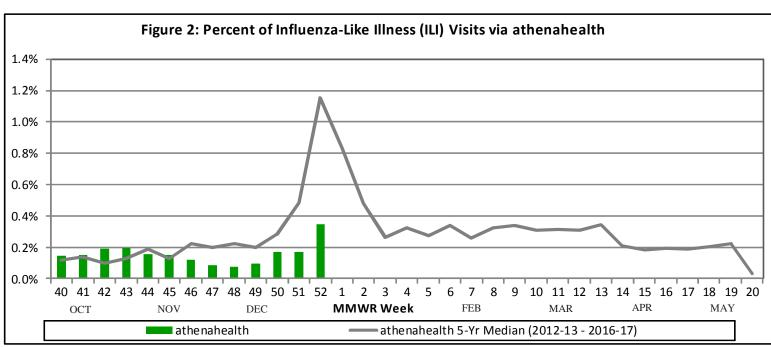
Three other maps show, by zip code, the frequency of ED visits for three symptoms that are common during the fall and winter seasons and are of interest to the general public: congestion and cough (**Figure 8**), vomiting and nausea (**Figure 9**), and diarrhea (**Figure 10**).

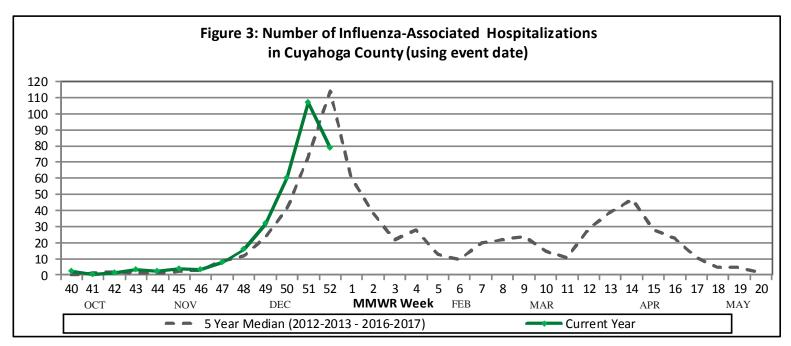
Descriptions of data sources used to complete the weekly influenza write-up can be found on the last page of this report.

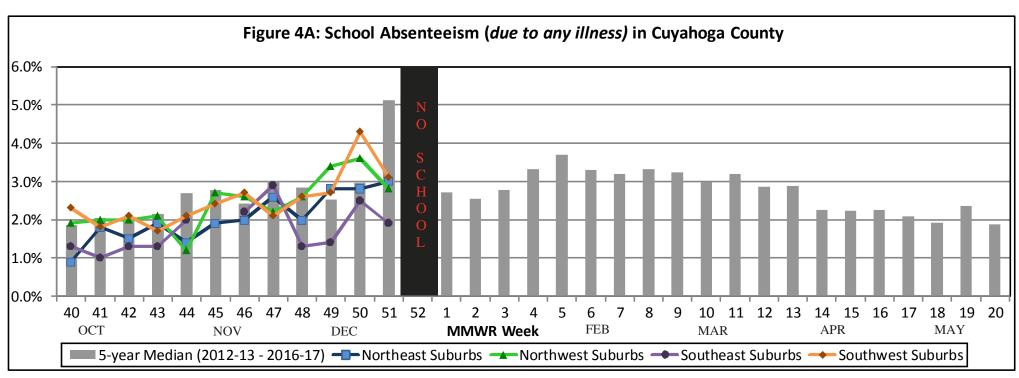
#### **Additional Influenza Activity Links**

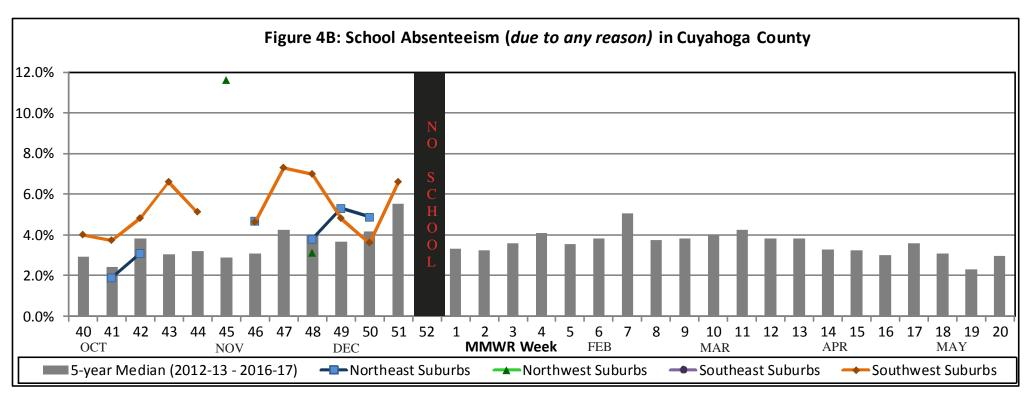
- Weekly U.S. Influenza Surveillance Report <a href="http://www.cdc.gov/flu/weekly">http://www.cdc.gov/flu/weekly</a>
- Ohio Influenza Surveillance http://www.odh.ohio.gov/seasflu/Ohio%20Flu%20Activity.aspx
- HealthMap Flu Trends <a href="http://www.healthmap.org/flutrends/#">http://www.healthmap.org/flutrends/#</a>

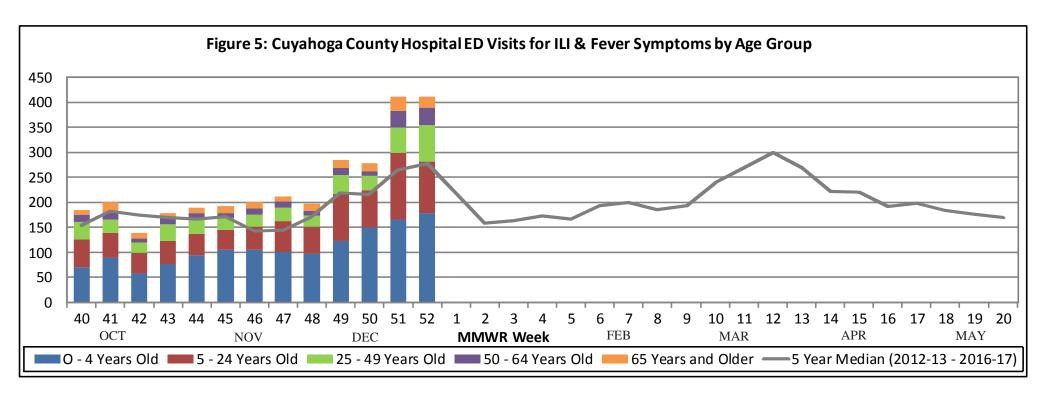


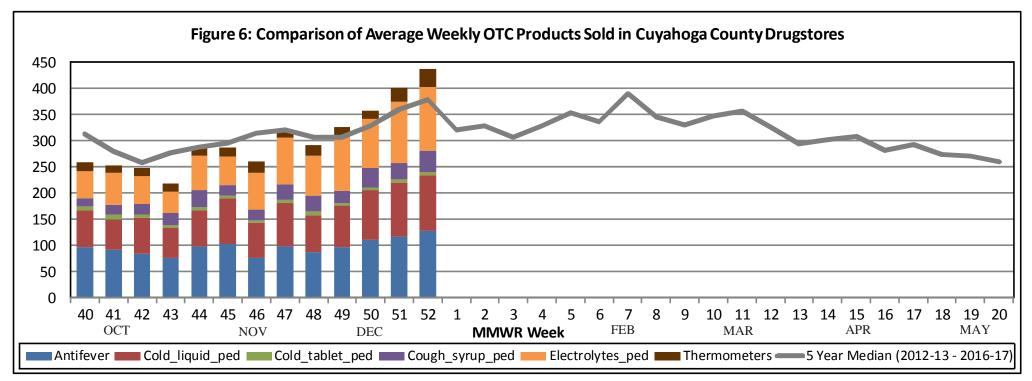


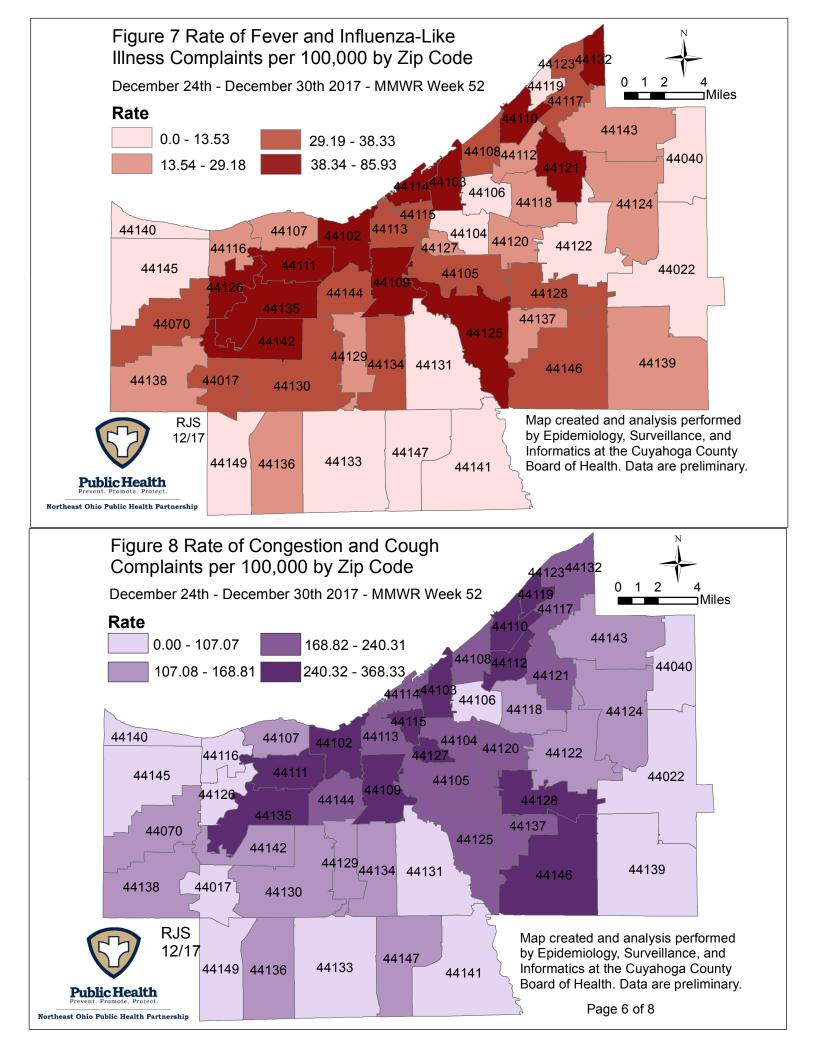


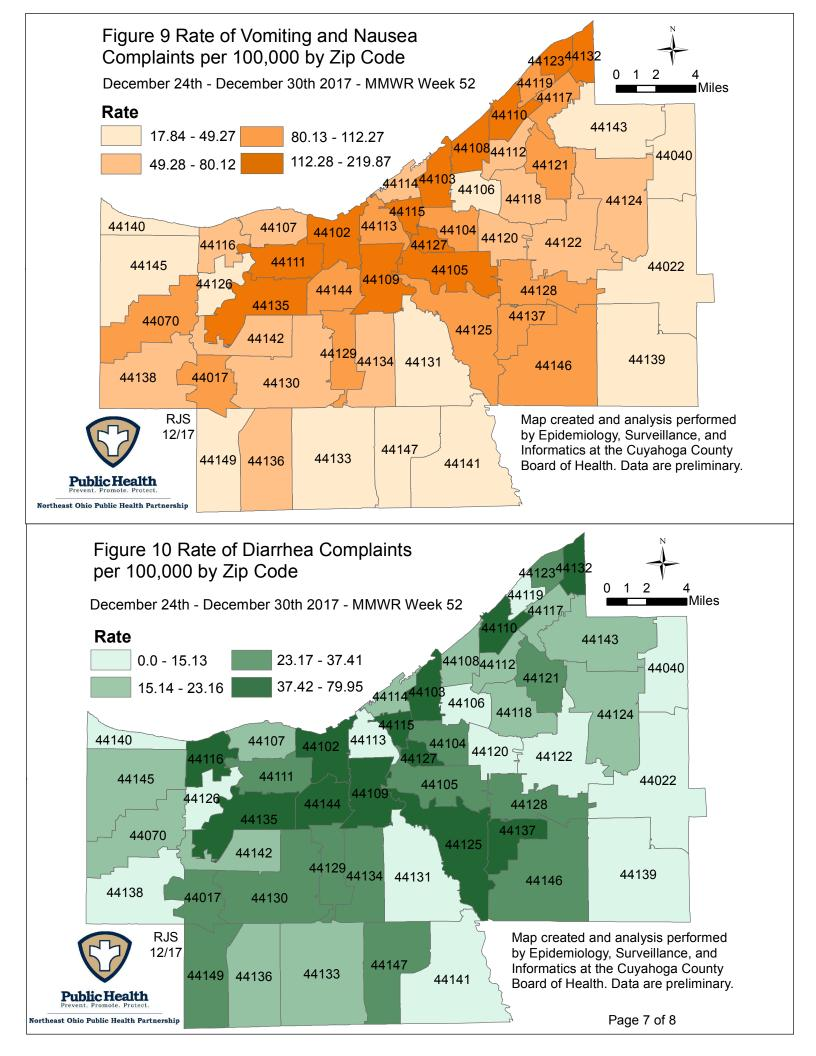












#### Sources of Influenza Surveillance Data

Six types of data sources are examined on a weekly basis to help determine the influenza activity level for Cuyahoga County:

- 1) Ohio Department of Health (ODH) Seasonal Influenza Activity Summary: The ODH influenza summary provides state-wide data. Data used from this report include: frequency of fever plus influenza-like illness (ILI) associated hospitalizations, number of influenza-associated pediatric mortalities, and number of lab-confirmed influenza cases.
  - A) **Influenza-associated Hospitalizations (ODRS):** Influenza-associated hospitalizations are reported by the Cuyahoga County Board of Health (CCBH) and hospitals using the Ohio Disease Reporting System (ODRS). Hospitalizations can be used as an indicator of the severity of illness during a particular influenza season. This condition became reportable in January 2009.
  - B) Influenza-associated Pediatric Mortality (ODRS): Influenza-associated pediatric mortalities are reported into ODRS by CCBH and hospital staff. Pediatric deaths can be an indicator of the severity of illness during the influenza season. This condition became reportable in 2005.
  - C) **Sentinel Providers (ILINet):** Sentinel providers, through the US Influenza-like Illness Surveillance Network (ILINet), collect outpatient influenza-like illness (ILI) data. ILI is defined as a fever (> 100 F), **and** cough *and/or* sore throat without another known cause. Providers report the total number of patients seen, by age group, on a weekly basis. Sentinel providers also submit specimens for influenza testing to the ODH laboratory throughout the influenza season. There are 2 sentinel providers enrolled in Cuyahoga County for the 2015-2016 season.
  - D) **ODH Laboratory Surveillance:** The Ohio Department of Health Laboratory reports the number of specimens that test positive for influenza each week. Generally, specimens are submitted by sentinel provider participants. A subset of the positive specimens is sent to CDC for further testing during the season.
- 2) **Mortality Reporting System (Vital Statistics):** Vital Statistics offices in Cuyahoga County (Cleveland, Euclid, Lakewood, & Parma) reports the percentage of deaths that are due to pneumonia or influenza that occur within their jurisdiction. Cleveland issues death certificates for 56 of the 59 cities in the county.
- 3) **ILI data (athenahealth)** "ILI estimates are based on insurance claims diagnoses, documented in athenahealth's database. Athenahealth is a healthcare technology and services company for electronic health records, medical billing, patient engagement, and care coordination."
- 4) School Absenteeism data (due to illness and due to any reason): More than 50 Cuyahoga County schools provide absenteeism data for each Tuesday on the number children absent due to any illness or due to any reason as well as sentinel schools that report week absenteeism data.
- 5) National Retail Data Monitor (NRDM)-OTC Drug Purchases: The NRDM collects over-the-counter (OTC) drug sales information from Cuyahoga County chain drug stores and grocery stores. Pediatric cold products, anti-fever products, and thermometer sales are monitored on a weekly basis.
- 6) **Emergency Department Visits** (**EpiCenter**): EpiCenter collects emergency department chief complaint data from hospitals and urgent care facilities across Cuyahoga County and classifies them into symptom and syndrome categories. Rates for chief complaints regarding fever + ILI and other symptoms commonly detected during the winter are analyzed.