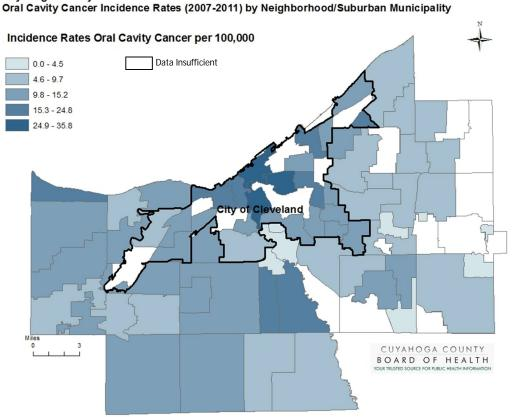
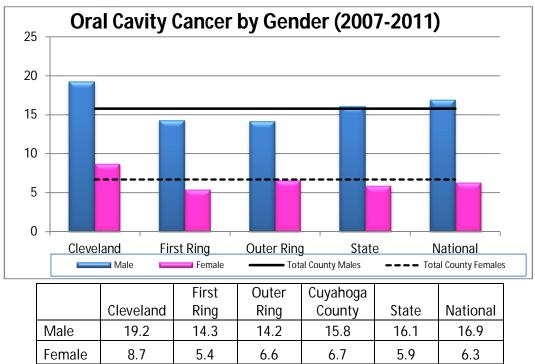
ORAL CAVITY CANCER

The rate of oral cavity cancer for Cuyahoga County from 2007-2011 was 10.8 per 100,000 population, compared to 10.7 for the state of Ohio and 11.3 for the nation.³

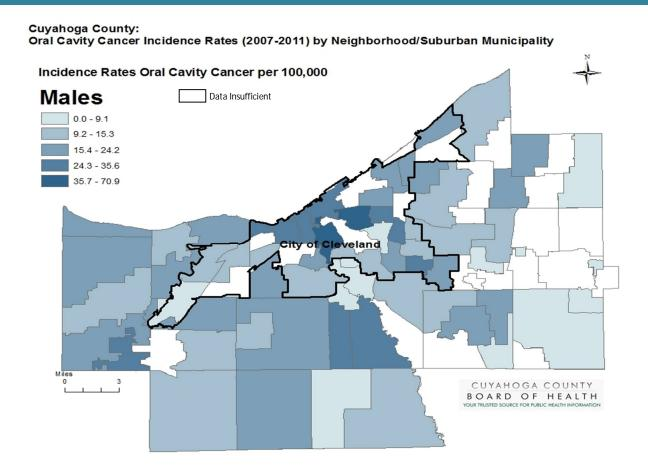
Incidence

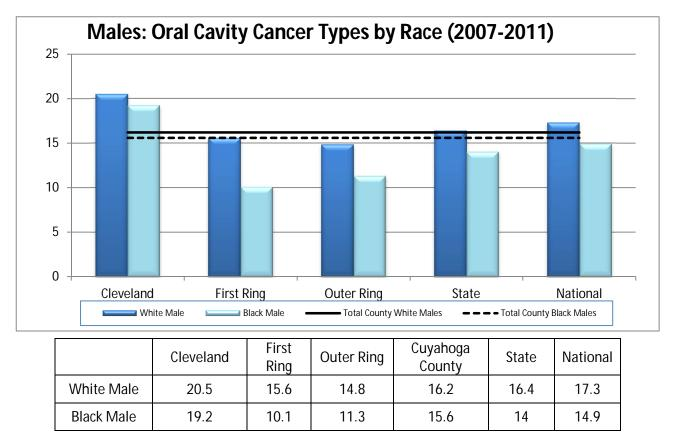
Cuyahoga County:



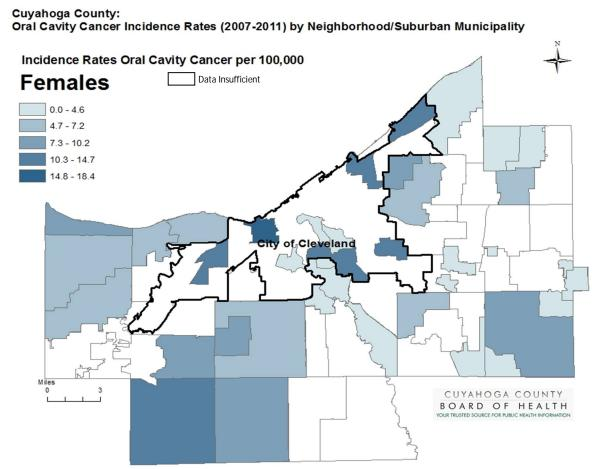


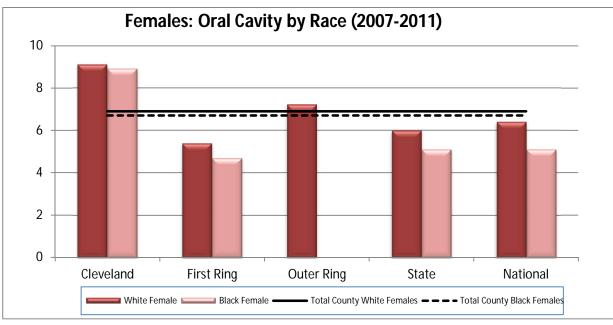
The Cuyahoga County Board of Health Cancer Report: June 2016 Oral Cavity Cancer: Incidence





The Cuyahoga County Board of Health Cancer Report: June 2016 Oral Cavity Cancer: Incidence

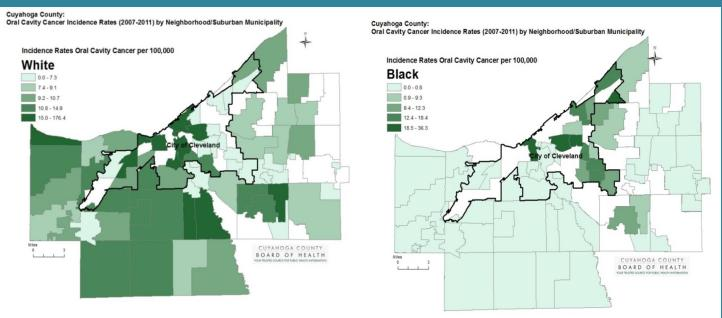




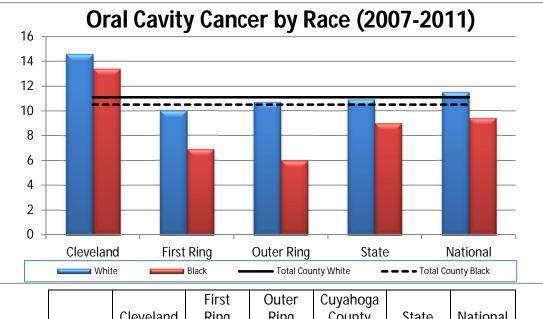
	Cleveland	First Ring	Outer Ring	Cuyahoga County	State	National
White Female	9.1	5.4	7.2	6.9	6.0	6.4
Black Female	8.9	4.7	DNS	6.7	5.1	5.1

DNS = Data not sufficient

The Cuyahoga County Board of Health Cancer Report: June 2016 Oral Cavity Cancer: Incidence



Rates were suppressed (depicted as a blank/white area on the map) if total case counts were less than 5 cases per 5 year time period.



	Cleveland	Ring	Ring	County	State	National
White	14.6	10.0	10.7	11.1	10.9	11.5
Black	13.4	6.9	6.0	10.5	9.0	9.4