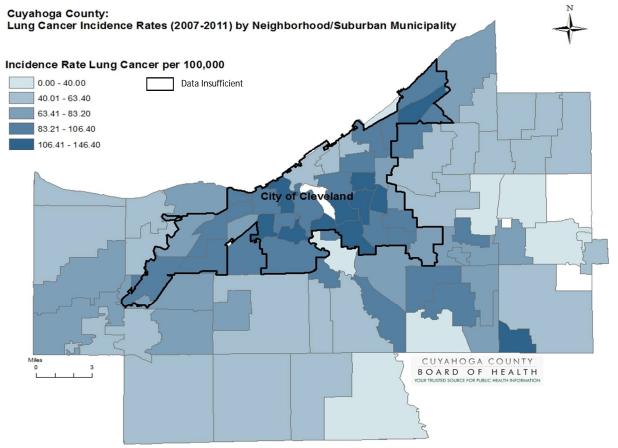
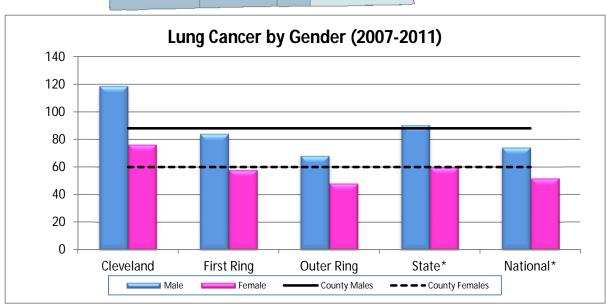
## **LUNG CANCER**

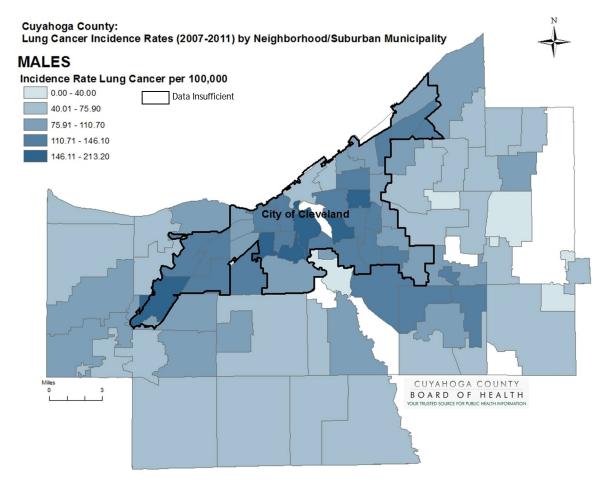
Incidence

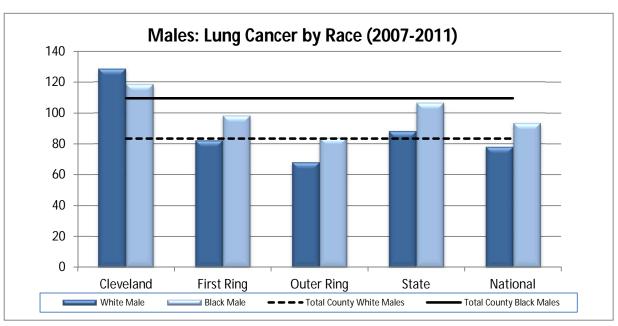
The rate of lung cancer for Cuyahoga County from 2007-2011 was 71.4 per 100,000 population, compared to 71.6 for the state of Ohio and 63.7 for the nation.<sup>3</sup>



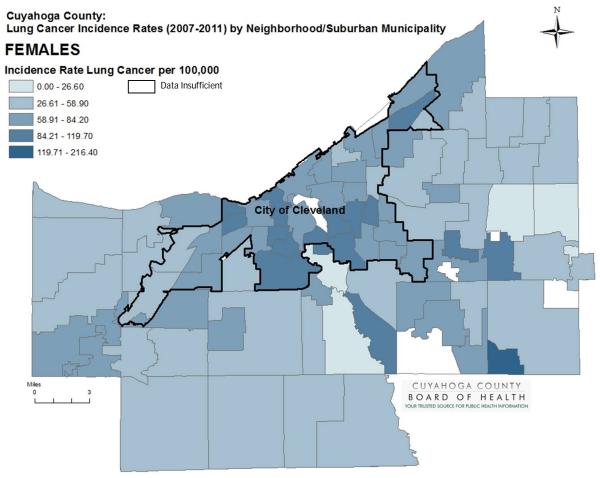


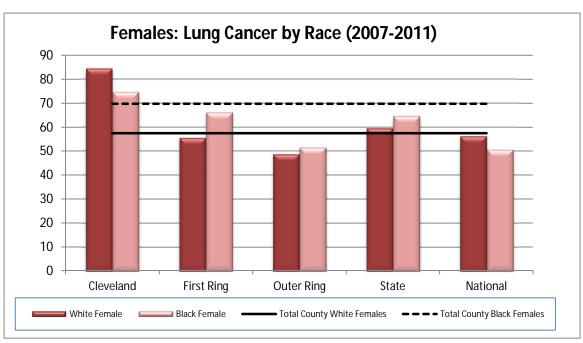
		First	Outer	Cuyahoga		
	Cleveland	Ring	Ring	County	State	National
Male	118.9	84.1	68.1	87.8	87.5	76.6
Female	76.3	57.8	48.3	59.9	59.8	54.1



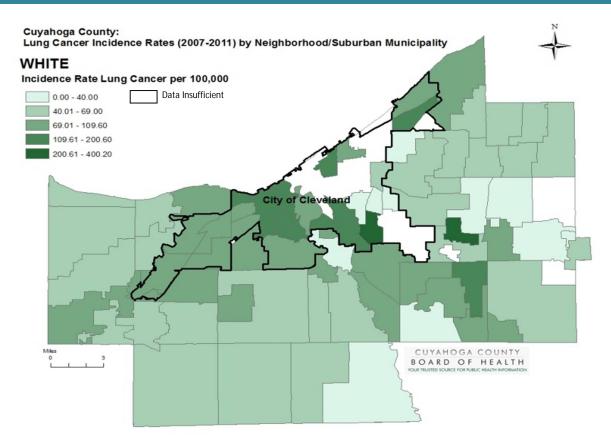


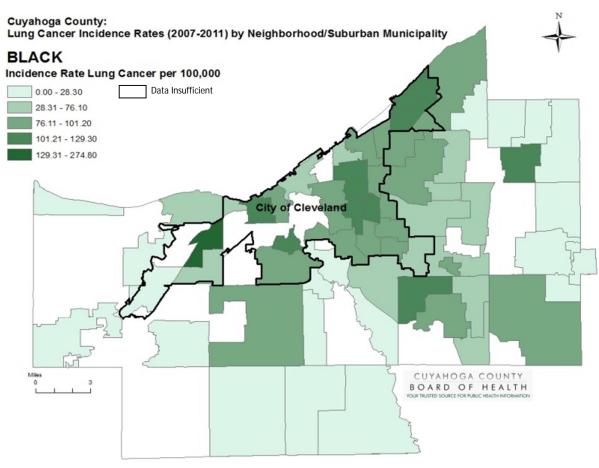
	Cleveland	First Ring	Outer Ring	Cuyahoga County	State	National
White Male	128.4	82.2	68.2	83.3	86.4	76.1
Black Male	118.5	98.1	83.9	109.7	102.0	91.3

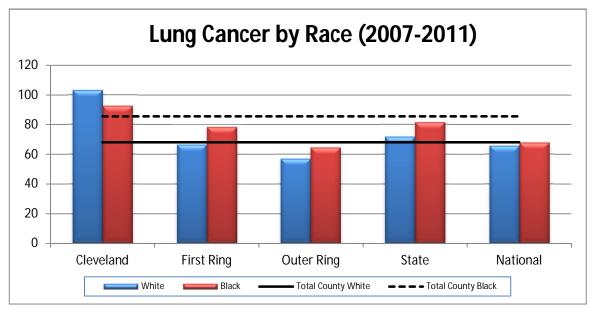




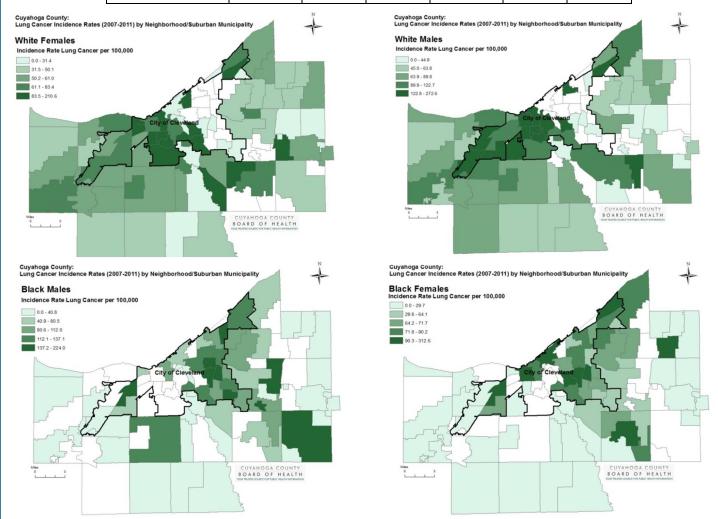
	Cleveland	First Ring	Outer Ring	Cuyahoga County	State	National
White Female	84.4	55.6	48.8	57.4	59.7	55.7
Black Female	74.6	66.2	51.6	69.7	63.8	50.3







	Cleveland	First Ring	Outer Ring	Cuyahoga County	State	National
White	103.1	66.3	56.9	68.2	71.1	64.4
Black	92.4	78.3	64.4	85.5	79.2	66.7



Rates were suppressed (depicted as a blank/white area on the map) if total case counts were less than 5 cases per 5 year time period.

The Cuyahoga County Board of Health Cancer Report: June 2016 Lung Cancer: Incidence