FARMERS' MARKETS

A Resource for Fresh, Healthy Food in Cuyahoga County



Morgan Taggart Ohio State University Extension, Cuyahoga County



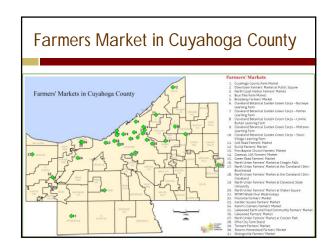


Farmers' Market Growth Trends

Farmers' Market Sales

- Average Farmers' Market revenue is roughly \$245,000 annually (2008 data)
- Customers tend to spend \$15-\$20 on average
- □ Average vendor sales are approximately \$7,100
- Economic Impact of Cleveland's markets \$1M \$3M according to SEED study and customer surveys

(Agricultural Marketing Service of USDA)





Coit Road Farmers Market East Cleveland, OH




Coit Road Farmers Market East Cleveland, OH




Kamm's Corners Farmers Market Cleveland, OH



















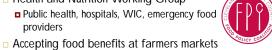






Cleveland-Cuyahoga County Food Policy Coalition

- Health and Nutrition Working Group
 - Dublic health, hospitals, WIC, emergency food providers



- Expand the number of farmers markets that accept benefits
- Increase utilization of farmers markets
- Develop promotions and programs that bring new shoppers to the markets
- Research partnership with Prevention Research Center for Healthy Neighborhoods

Food Benefits at Farmers Markets

- Senior Farmers Market Nutrition Program
 - Western Reserve Area Agency on Aging
 - One coupon book per season
 - Local produce purchased direct from farmer
 - Individual vendors need to sign up to accept the coupns

Food Benefits at Farmers Markets

- □ Women, Infants, and Children (WIC)
 - Two type of vouchers or coupons may be spent at farmers markets
 - WIC Farmers Market Nutrition Program coupons
 - WIC monthly fruit and vegetable voucher
 - WIC FMNP only local produce purchased directly from farmers
 - Individual vendors or markets may sign up to accept the coupons

Food Benefits at Farmers Markets

□ Senior FMNP

- Western Reserve Area Agency on Aging
- One coupon set per season
- Local produce only
- Individual vendors need to sign up to accept the coupns

Food Benefits at Farmers Markets

Produce Perks

Universal token

- Dollar-for-dollar match (up to \$10) on fruits and vegetables when you shop with your Ohio Direction Card
- 22 markets participating in 2013

and Food Policy Coalition

Coordinated by OSU Extension





